

Genesis MX SLM-Series

Single Frequency Visible OEM and End-User OPS Laser Systems

Applications like Flow Cytometry, Particle Counting, DNA Sequencing and Microscopy are enable by low noise, visible true CW lasers. The Genesis MX SLM-Series provides up to 1W of visible laser light from either OEM or CDRH-compliant end-user systems.

Based on Coherent's unique Optically Pumped Semiconductor Laser (OPSL) technology, the Genesis MX SLM-Series features single frequency operation for the most demanding applications. This, combined with stable beam parameters across output powers, a diffraction-limited beam, low noise and high stability, provides unparalleled laser performance in a convenient package.

Genesis MX SLM-Series is the perfect match for customers in need of the highest performing CW laser technology for research and instrumentation in life science and biological applications.

FEATURES

- All Genesis MX advantages with single-frequency output
- · OEM or end-user versions
- · Air- or water-cooled solutions

APPLICATIONS

- Flow Cytometry
- Particle Counting
- DNA Sequencing
- Microscopy







Wavelength (nm) FWHM Linewidth (MHz)	460 ±3	480 ±3			
FWHM Linewidth (MHz)		→00 T2	488 ±3	514 ±3	
	<5				
Pulse Format		C	W		
Spectral Purity (%)	>99				
Output Power (mW)	500	500	500, 1000	500, 1000	
Spatial Mode	TEM ₀₀				
Beam Quality (M ²)		<	1.1		
Beam Circularity ²		1.0	±0.1		
Beam Waist Diameter (mm) (FW, 1/e ²)		1.0	±0.1		
Beam Divergence (mrad) (FW, 1/e ²)	0.7 ±0.1				
Beam Waist Location ³ (m)	±0.25				
Beam Pointing Stability ^{4,5} (µrad/°C)	<5				
Horizontal Beam Position Tolerance ⁵ (mm)	±<1.0				
Vertical Beam Position Tolerance ⁵ (mm)	±<1.0				
Beam Pointing Tolerance ⁵ (mrad)	<5				
Polarization Ratio	Linear, >100:1				
Polarization Direction	Vertical, ±5°				
Noise (%, rms) (10 Hz to 10 MHz)	<0.1				
Power Stability ⁶ (%) (peak-to-peak)	±<1				
Warm-up Time (minutes)	<10				
CDRH Compliant	Yes				
ELECTRICAL SPECIFICATIONS					
Operating Voltage (VAC)	100 to 240				
Frequency (Hz)	50 to 60				
Power Consumption (W)	500				
ENVIRONMENTAL CONDITIONS					
Ambient Temperature (°C)					
Operating	10 to 40				
Non-Operating	-10 to 60				
Relative Humidity ⁷ (%)	5 to 95				
CE Marking	IEC 61010-1/EN 61010-1				
Dimensions (L x W x H) Laser Head ⁸ Cables (laser head to controller)	281 x 156 x 85 mm (11.06 x 6.14 x 3.35 in.) 2m (6.5 ft.)				

- Optical parameters measured at the output plane of the laser head. Unless noted all parameters valid for the lifetime of the unit. Circularity defined as vertical diameter divided by horizontal diameter.
- ³ Negative value corresponds to a location inside head.
- After 2-hour warm-up.
- ⁵ Measured at the output window.
- 6 Measured over 8 hrs.
- Non-condensing.
 Back connector not included in laser head length dimension.



SPECIFICATIONS ¹	Genesis MX 532	Genesis MX 561	Genesis MX 577	Genesis MX 590	
Wavelength (nm)	532 ±3	561 ±3	577 ±3	590 ±3	
FWHM Linewidth (MHz)	<5				
Pulse Format		C	W		
Spectral Purity (%)		>	99		
Output Power (mW)	500, 1000	500	500, 1000	500, 1000	
Spatial Mode		TEI	M ₀₀		
Beam Quality (M ²)		<′	1.1		
Beam Circularity ²		1.0	±0.1		
Beam Waist Diameter (mm) (FW, 1/e ²)		1.0	±0.1		
Beam Divergence (mrad) (FW, 1/e ²)		0.7	±0.1		
Beam Waist Location ³ (m)		±0	.25		
Beam Pointing Stability ^{4,5} (µrad/°C)		<	5		
Horizontal Beam Position Tolerance⁵ (mm)	±<1.0				
Vertical Beam Position Tolerance⁵ (mm)	±<1.0				
Beam Pointing Tolerance ⁵ (mrad)	<5				
Polarization Ratio	Linear, >100:1				
Polarization Direction	Vertical, ±5°				
Noise (%, rms) (10 Hz to 10 MHz)	<0.1				
Power Stability ⁶ (%) (peak-to-peak)	±<1				
Warm-up Time (minutes)	<10				
CDRH Compliant	Yess				
ELECTRICAL SPECIFICATIONS					
Operating Voltage (VAC)		100 t	o 240		
Frequency (Hz)	50 to 60				
Power Consumption (W)	500				
ENVIRONMENTAL CONDITIONS					
Ambient Temperature (°C)					
Operating	10 to 40 water-cooled, 10 to 35 air-cooled				
Non-Operating	-10 to 60				
Relative Humidity ⁷ (%)	5 to 95				
CE Marking	IEC 61010-1/EN 61010-1				
Dimensions (L x W x H) Laser Head ⁸ Cables (laser head to controller)	281 x 156 x 85 mm (11.06 x 6.14 x 3.35 in.) 2m (6.5 ft.)				

- Optical parameters measured at the output plane of the laser head. Unless noted all parameters valid for the lifetime of the unit. Circularity defined as vertical diameter divided by horizontal diameter.
- ³ Negative value corresponds to a location inside head.
- After 2-hour warm-up.
- ⁵ Measured at the output window.
- 6 Measured over 8 hrs.
- Non-condensing.
 Back connector not included in laser head length dimension.



SPECIFICATIONS ¹	Genesis MX 460 OEM	Genesis MX 480 OEM	Genesis MX 488 OEM	Genesis MX 514 OEM	
Wavelength (nm)	460 ±3	480 ±3	488 ±3	514 ±3	
Output Power (mW)	500	500	500, 1000	500, 1000	
Spatial Mode		TE	M ₀₀		
FWHM Linewidth (MHz)		<	:5		
Pulse Format		C	W		
Beam Circularity		1.0	±0.1		
Beam Position Tolerance (mm) Horizontal Vertical		±<1.0 ±<1.0			
Beam Waist Diameter (mm) (FW, 1/e ²)		1.0	±0.1		
Beam Divergence (mrad) (FW, 1/e ²)		0.7	±0.1		
Beam Waist Location ^{2,3} (m)		±0	.25		
M ² Horizontal Vertical	<1.1 <1.1				
Pointing Stability⁴ (μrad/°C)	<5				
Noise 10 Hz to 10 MHz (%) (rms)) 10 Hz to 5 kHz ⁵ (%) (peak-to-peak)	<0.1 <1				
Polarization Ratio	Horizontal, >100:1				
CDRH Compliance	No				
Warm-up Time (minutes)	<10				
Direct Modulation ⁶	Available				
UTILITY AND ENVIRONMENTAL	REQUIREMENTS				
Operating Diode Current (A)	<12.5	<10	<10, <12.5	<10, <12.5	
Maximum Diode Current (A)	<15	<12	<12, <15	<12, <15	
Diode Voltage (V)	1.5 to 2.2				
Cooling Requirements ⁷	Active cooling required				
Case Temperature (°C)	25 ±2				
Humidity	Non-condensing				
Dimensions (L x W x H) Laser Head	121 x 44 x 65 mm (4.76 x 1.73 x 2.56 in.)				
Weight Laser Head (g)	730 ±10				

- Optical parameters measured at the output plane of the laser head. Unless noted all parameters valid for the lifetime of the unit.

 Measured at the output of the laser head.

 Negative value corresponds to a location within the head.

 Measured at the output window: tolerance relative to the nominal center of the output window and perpendicular to the mounting plane.
- Over 8 hours.
 Theoretical limit is >1 MHz; actual performance will be limited by the diode-driver (not included).
 Contact integration support for options on air-cooling TEC or waterplate.



SPECIFICATIONS ¹	Genesis MX 532 OEM	Genesis MX 561 OEM	Genesis MX 577 OEM	Genesis MX 590 OEM	
Wavelength (nm)	532 ±3	561 ±3	577 ±3	590 ±3	
Output Power (mW)	500, 1000	500	500, 1000	500, 1000	
Spatial Mode		TEM ₀₀			
FWHM Linewidth (MHz)		<5			
Pulse Format		CW			
Beam Circularity		1.0 ±0.1			
Beam Position Tolerance (mm) Horizontal Vertical		±<1.0 ±<1.0			
Beam Waist Diameter (mm) (FW, 1/e ²)		1.0 ±0.1			
Beam Divergence (mrad) (FW, 1/e ²)		0.7 ±0.1			
Beam Waist Location ^{2,3} (m)		±0.25			
M ² Horizontal Vertical		<1.1 <1.1			
Pointing Stability⁴ (µrad/°C)		<5			
Noise 10 Hz to 10 MHz (%) (rms) 10 Hz to 5 kHz⁵ (%) (peak-to-peak)		<0.1 <1			
Polarization Ratio		Horizontal, >100:1			
CDRH Compliance		No			
Warm-up Time (minutes)		<10			
Direct Modulation ⁶		Available			
UTILITY AND ENVIRONMENTAL	L REQUIREMENTS				
Operating Diode Current (A)	<10, <12.5	<10	<10, <12.5	<10, <12.5	
Maximum Diode Current (A)	<12, <15	<12	<12, <15	<12, <15	
Diode Voltage (V)		1.5 to 2.2			
Cooling Requirements ⁷		Active cooling required			
Case Temperature (°C)		25 ±2			
Humidity		Non-condensing			
Dimensions (L x W x H) Laser Head		121 x 44 x 65 mm (4.76 x 1.73 x 2.56 in.)			
Weight Laser Head (g)		730 ±10			

- Optical parameters measured at the output plane of the laser head. Unless noted all parameters valid for the lifetime of the unit.

 Measured at the output of the laser head.

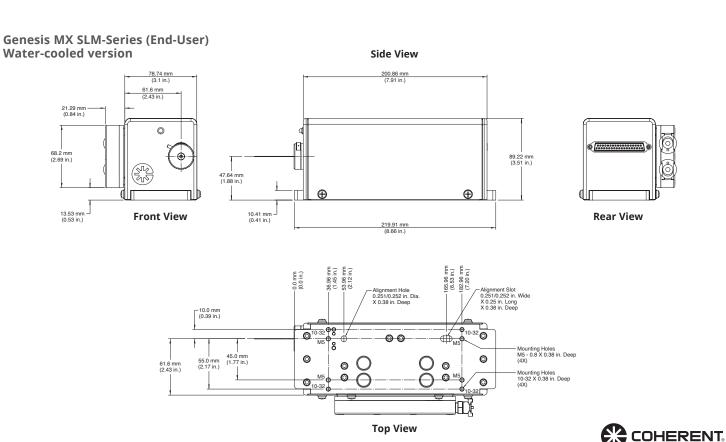
 Negative value corresponds to a location within the head.

 Measured at the output window: tolerance relative to the nominal center of the output window and perpendicular to the mounting plane.
- Over 8 hours.
 Theoretical limit is >1 MHz; actual performance will be limited by the diode-driver (not included).
 Contact integration support for options on air-cooling TEC or waterplate.



MECHANICAL SPECIFICATIONS

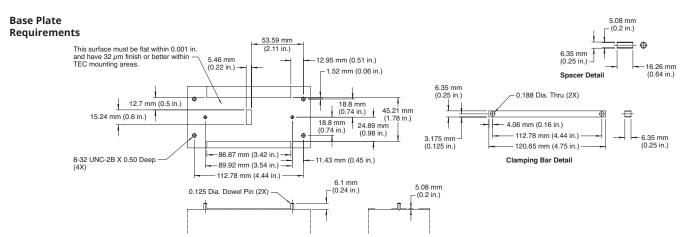
Genesis MX SLM-Series (End-User) Air-cooled version **Side View** 78.74 mm (3.1 in.) 200.86 mm (7.91 in.) 0 68.2 mm (2.69 in.) • **①** 10.41 mm (0.41 in.) **Front View Rear View** 13.53 mm (0.53 in.) 219.91 mm (8.66 in.) 36.96 mm (1.45 in.) 53.96 mm (2.12 in.) -Alignment Hole 0.251/0.252 in. Dia X 0.38 in. Deep 10.0 mm (0.39 in.) 010-32 - Mounting Holes M5 - 0.8 X 0.38 in. Deep (4X) 55.0 mm (1.77 in.) 0 0 0 Mounting Holes 10-32 X 0.38 in. Deep (4X) @ N 0 **Top View**

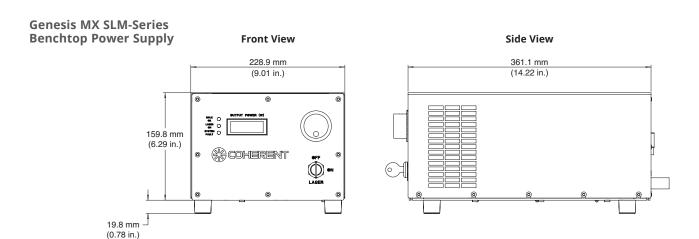


MECHANICAL SPECIFICATIONS

Genesis MX SLM-Series (OEM) Water-cooled version

Top View 111.1 mm (4.37 in.) 61 mm (2.4 in.) 34.55 mm (1.36 in.) 34 mm (1.34 in.) 4.78 mm (0.19 in.) -22 mm (0.87 in.) Mounting Holes - M3 X 12.2 mm (0.48 in.) Deep (4X) 17 mm (0.67 in.) Front View / - 3.2 +0.025/-0.0 mm (0.126 + 0.001/-0.0 in.) DIA X 5.08 mm (0.20 in.) Deep 3.2 +0.025/-0.0 mm (0.126 + 0.001/-0.0 in.) Wide X 2.03 mm (0.08 in.) Long X 5.08 mm (0.20 in.) Deep 29.78 mm (1.17 in.) 120.65 mm 44 mm (4.75 in.) (1.73 in.) 26 mm -(1.02 in.) Rear 28.15 mm (1.11 in.) View **Side View**



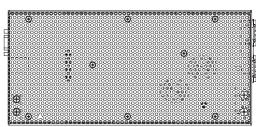


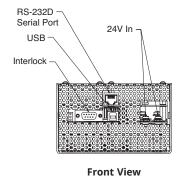


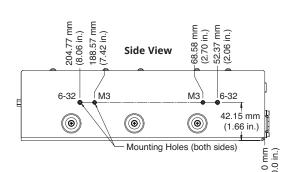
MECHANICAL SPECIFICATIONS

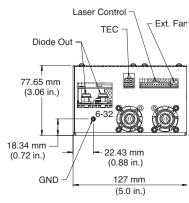
Genesis MX SLM-Series Low Current OEM Controller

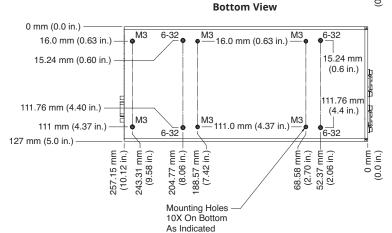
Top View Ö















Coherent, Inc., 5100 Patrick Henry Drive Santa Clara, CA 95054 p. (800) 527-3786 | (408) 764-4983 f. (408) 764-4646

tech.sales@Coherent.com www.Coherent.com