

HighLight FL Compact

High-Power Single- and Multi-Mode Fiber Lasers

The HighLight[™] FL Compact series of industrial, multi-kilowatt fiber lasers provides a cost-effective solution for many common welding tasks. These lasers feature Coherent's unique multi-stage back reflection immunity system which enhances reliability and lifetime, and enables safe processing of highly reflective materials, including brass, copper, and aluminum. HighLight FL Compact lasers are available either as single- or multi-mode lasers.

Single-mode Compact lasers offer output powers from 1 to 2.5 kW. The combination of small focus spot size and high-power density makes the single-mode lasers particularly well-suited for applications where high beam quality is needed. These include remote welding and other scanner-based configurations, welding using beam wobble, high-speed cutting of thin sheet metal, or conductive welding of dissimilar materials.

Multi-mode Compact lasers are available with output powers from 1 to 10 kW and a wide range of processing fibers to satisfy a variety of requirements.



FEATURES

- Output power: 1,000 10,000 Watts, 2.5 kW out of one fiber laser module
- Single- or multi-mode
- Excellent stability over the entire power range (1% to 100%)
- Inherently back reflection safe
- Industry-leading closed loop power control for high process consistency
- Optimized power profile programming tool for welding processes
- CleanWeld[™] technology to optimize welding results



BENEFITS

- Reliable and fast welding process
- High welding seam and welded part quality
- Minimized operating costs

APPLICATIONS

- Welding
- Cutting
- Surface treatment



SPECIFICATIONS	HighLight FL1000CSM	HighLight FL1500CSM	HighLight FL2000CSM	HighLight FL2500CSM	
Nominal Power (W)	1,000	1,500	2,000	2,500	
Power Range (%)	1 - 100				
aser Beam Quality (BPP) at Collimator mm x mrad)	≤ 0.4				
Power Stability (%)	± 1				
Pulse Frequency Range (kHz)	CW - 10				
Wavelength (nm)	1070 ± 10				
ELECTRICAL RATINGS					
Voltage (VAC)	400/440/480 ± 10%				
Max. Connected Load (kVA)	4.0	5.7	6.4	8.9	
Max. Effective Power at Nominal Laser Power at 400 V (kW)	3.8	5.5	6.2	8.7	
Max. Current Consumption at 400 V (A)	5.5	8	9	12.5	
Fuses Type NH (A)	16		32		
COOLING					
Recommended Cooling Capacity Laser & QHB/QD (kW)	2.2	3.3	4.4	5.6	
Flow Rate Laser (l/min)	24				
Flow Rate QHB/QD (l/min)	2				
aser Temperature (°C)	25 ± 1				
Femperature for QBH/QD (°C)	24 - 45				
Max. Pressure Laser (MPa)	0.5				
Max. pressure QBH/QD (MPa)	0.4				
Typical Pressure Drop Laser (MPa)		0.1	25		
FIBER DELIVERY SYSTEM					
Interface	QBH, QD				
Diameter (µm)		20			
_ength (m)	15, 20	15, 10	10	5	
DIMENSIONS & WEIGHTS					
Laser Dimension L x W x H (mm) without signal tower	Mini: 794 x 916 x 557				
Laser Weight (kg)	< 200				
ENVIRONMENTAL CONDITION	NS				
Ambient Temperature (°C)	5 - 40				
Humidity (°C)	Environmental conditions always below the dew point. Condensation to laser, QHB/QD and optics must be avoided during the operation, storage and transport.				
CUSTOMER INTERFACE					
Digital Signals (V DC)	24				
Power Control (V DC)	0 - 10				
Gate Control (V DC)		24, rise/fall t	time < 30 µs		
OPTIONS LASER					
	Field bus (Ethernet/IP, Profinet, Profibus, Devicenet, Ethercat), Scanner control interface, Multi station interface				



SPECIFICATIONS	HighLight FL1000C	HighLight FL2000C	HighLight FL4000C	HighLight FL5000C	
Nominal Power (W)	1,000	2,000	4,000	5,000	
Power Range (%)	1 - 100				
Laser Beam Quality (BPP) at Collimator (mm x mrad)	50 μm: ≤ 2.5 100 μm: ≤ 4 150 μm: ≤ 6				
Power Stability (%)	± 1				
Pulse Frequency Range (kHz)	CW - 10				
Wavelength (nm)	1070 ± 10				
ELECTRICAL RATINGS					
Voltage (VAC)		400/440/	480 ± 10%		
Connected Load (kVA)	4.0	6.4	12.7	17.5	
Effective Power at Nominal Power* (kW)	3.8	6.2	12.5	17.3	
Max. Current Consumption at 400 V (A)	5.5	9	18	18.9	
Fuses Type NH (A)	16	32	32	32	
COOLING			· 		
Recommended Cooling Capacity Laser & QHB/QD (kW)	2.2	4.4	8.9	11.1	
Flow Rate Laser (l/min)	24		4	43	
Flow Rate QHB/QD (l/min)			2		
Laser Temperature (°C)	25 ± 1				
Temperature for QBH/QD (°C)	24 - 45				
Max. Pressure Laser (MPa)	0.5				
Max. pressure QBH/QD (MPa)	0.4				
Typical Pressure Drop Laser (MPa)	0.25				
FIBER DELIVERY SYSTEM					
Interface		QBF	H/QD		
Diameter (µm)	50 - 150				
Length	15, 20				
DIMENSIONS & WEIGHTS					
Laser Dimension L x W x H (mm) without signal tower	Mini: 794 x 916 x 557		Midi: 794 x 916 x 824		
Laser Weight (kg)	< 200		<350		
ENVIRONMENTAL CONDITION	S				
Ambient Temperature (°C)	5 - 40				
Humidity (°C)	Environmental conditions always below the dew point. Condensation to laser, QHB/QD and optic must be avoided during the operation, storage and transport.				
CUSTOMER INTERFACE					
Digital Signals (V DC)	24				
Power Control (V DC)	0 - 10				
Gate Control (V DC)	24, rise/fall ti	me < 30 µs			
OPTIONS LASER					
	Field bus (Ethernet		evicenet, Ethercat), Scanne on interface	r control interface,	

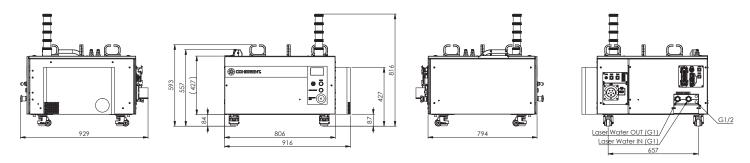


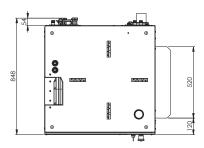
HighLight FL6000C	HighLight FL7500C	HighLight FL8000C	HighLight FL10000C	
6,000	7,500	8,000	10,000	
1 - 100				
100 µr	m: ≤ 4	100 μm: ≤ 4 150 μm: ≤ 6		
	±	1		
CW - 10				
1070 ± 10				
	400/440/4	80 ± 10%		
18.9	24.4	25.1	34.8	
18.7	24.2	24.9	34.6	
27	35	36	50	
63				
13.3	16.7	17.8	22.2	
65		84		
	2) -		
25 ± 1				
24 - 45				
	0.	5		
0.4				
0.25				
QBH/QD				
50 -	150	100,	, 150	
15, 20	5 (50 um), 15, 20	15, 20	15, 20	
Maxi: 794 x 951 x 1322				
< 490		< 540		
S				
	5 -	40		
Environmental conditions always below the dew point. Condensation to laser, QHB/QD and optics must be avoided during the operation, storage and transport.				
24				
0 - 10				
	24, rise/fall t	ime < 30 µs		
	6,000 50 μm 100 μ 150 μ 150 μ 18.7 27 18.7 27 6 13.3 6 13.3 6 7 7 7 7 7 7 7 7 7 7 7 7 7 7 7 7 7 7	6,000 7,500 50 µm: ≤ 2.5 100 µm: ≤ 4 150 µm: ≤ 6 ±	6,000 7,500 8,000 50 µm: ≤ 2.5 100 µm: ≤ 4 150 µm: ≤ 4 100 µ 150 µm: ≤ 4 100 µ 150 µm: ≤ 4 150 µm: ≤ 4 1 1 CW - 10 0 1 18.9 24.4 25.1 18.9 24.4 25.1 18.7 24.2 24.9 27 35 36 7 35 36 65 63 63 Point Standard Standar	

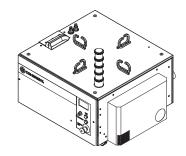


MECHANICAL SPECIFICATIONS

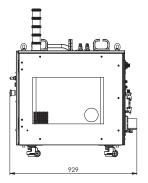
Mini: HighLight FL1000C - FL2000C HighLight FL1000CSM - FL2500CSM

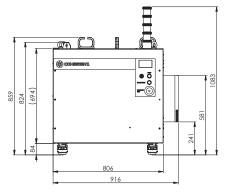


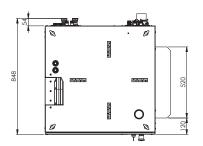


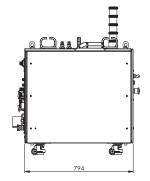


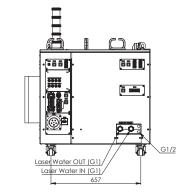
Midi: HighLight FL4000C - FL5000C










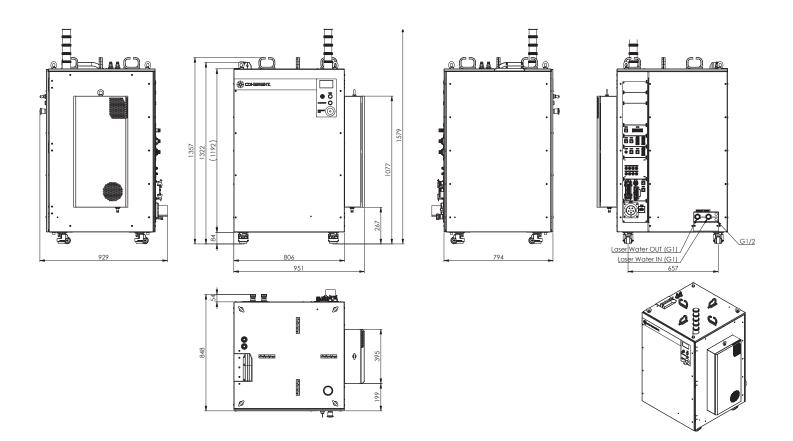




MECHANICAL SPECIFICATIONS

Maxi:

HighLight FL6000C - HighLight FL10000C





Coherent, Inc., 5100 Patrick Henry Drive Santa Clara, CA 95054 p. (800) 527-3786 | (408) 764-4983 f. (408) 764-4646

tech.sales@Coherent.com www.Coherent.com

Coherent follows a policy of continuous product improvement. Specifications are subject to change without notice.

Coherent offers a limited warranty for all HighLight Lasers. For full details of this warranty coverage, please refer to the Service section at www.Coherent.com or contact your local Sales or Service Representative. MC-052-19-0M1119 Copyright ©2019 Coherent, Inc.



Coherent industrial lasers are designed in strict accordance with the respective safety regulations. We certify that each laser manufactured by our company complies with FDA Radiation Performance Standards, 21 CFR Subchapter J and with IEC 60825. Warning labels as shown in the figure appear on each Coherent laser to indicate the respective classification.